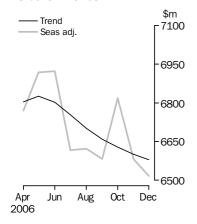


LENDING FINANCE

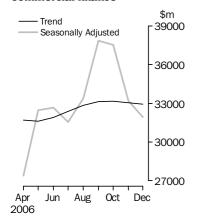
AUSTRALIA

EMBARGO: 11.30AM (CANBERRA TIME) TUES 13 FEB 2007

Personal finance



Commercial finance



INQUIRIES

For further information about these and related statistics, contact the National Information and Referral Service on 1300 135 070 or Michael Abbondante on Canberra (02) 6252 6707.

KEY FIGURES

	Nov 2006	Dec 2006	Nov 2006 to Dec 2006	
	\$m	\$m	% change	
TREND ESTIMATES				
Housing finance for owner occupation	13 760	13 752	-0.1	
Personal finance	6 600	6 579	-0.3	
Commercial finance	33 041	32 925	-0.4	
Lease finance	525	535	1.9	
SEASONALLY ADJUSTED ESTIMATES				
Housing finance for owner occupation	13 725	13 875	1.1	
Personal finance	6 581	6 516	-1.0	
Commercial finance	33 199	31 918	-3.9	
Lease finance	532	552	3.9	

KEY POINTS

HOUSING FINANCE FOR OWNER OCCUPATION

DECEMBER 2006 COMPARED WITH NOVEMBER 2006:

■ The total value of owner-occupied housing commitments excluding alterations and additions increased by 1.1% (seasonally adjusted), while the trend series fell 0.1%.

PERSONAL FINANCE

DECEMBER 2006 COMPARED WITH NOVEMBER 2006:

- The seasonally adjusted series for the value of total personal finance commitments fell by 1.0%. This decrease was due to a fall in revolving credit commitments (down 1.0%) and fixed lending commitments (down 0.9%).
- The trend series for the value of total personal finance commitments fell 0.3%.

COMMERCIAL FINANCE

DECEMBER 2006 COMPARED WITH NOVEMBER 2006:

- The seasonally adjusted series for the value of total commercial finance commitments fell by 3.9%. This decrease was due to a fall in revolving credit commitments (down 11.8%), which more than offset a rise in fixed lending commitments (up 0.5%).
- The trend series for the value of total commercial finance commitments fell by 0.4%. Decreases were recorded for fixed lending commitments (down 0.5%) and revolving credit commitments (down 0.1%).

LEASE FINANCE

DECEMBER 2006 COMPARED WITH NOVEMBER 2006:

■ The value of total lease finance commitments (seasonally adjusted) increased by 3.9%. The lease finance trend series rose by 1.9%.

NOTES

FORTHCOMING	ISSHES	ISSUE	RELEASE DATE
	133013	10000	NEED TOE DATE

 January 2007
 14 March 2007

 February 2007
 13 April 2007

 March 2007
 15 May 2007

 April 2007
 12 June 2007

 May 2007
 11 July 2007

 June 2007
 10 August 2007

CHANGES IN THIS ISSUE

There are no changes in this issue.

CHANGES IN

FORTHCOMING ISSUES

The reclassification of some loans data was foreshadowed in the November 2006 issue. Work on this is continuing as respondents provide revised data. Revisions to previously published series will be incorporated as soon as practical.

ABBREVIATIONS

\$m million dollars

ABS Australian Bureau of Statistics n.e.c. not elsewhere classified RBA Reserve Bank of Australia

Susan Linacre

Acting Australian Statistician

CONTENTS

	Time	Series Spreadsheets	age 4
ANALYSIS	Sumr	nary of findings	5
TABLES			
	1	Finance commitments, summary	6
	2	Housing and personal finance commitments, by lender, original	7
	3	Commercial and lease finance commitments, by lender, original	8
	4	Personal finance commitments, by purpose (fixed loans), original	9
	5	Personal finance commitments, revolving credit stocks and flows,	
		original	. 10
	6	Commercial finance commitments, by purpose (fixed loans), original	. 11
	7	Lease and commercial finance commitments, stocks and flows, original	. 11
	8	Finance commitments for housing (owner occupation and	
		commercial)	. 12
	9	Finance commitments for motor vehicles, original	. 13
	10	Lease finance commitments for motor vehicles, original	. 14
	11	Commercial and lease finance commitments for plant and equipment,	
		original	. 15
	12	Lease finance commitments for plant and equipment, original	. 16
OTHER INFORMATION			
	Expla	natory Notes	. 17
	Gloss	arv	. 20

TIME SERIES DATA

TIME SERIES
SPREADSHEETS

Data available free on the ABS web site http://www.abs.gov.au include:

- longer time series of tables in this publication, and
- the following tables:
 - C1a. Commercial finance commitments (original, seasonally adjusted, trend)
 - C1b. Commercial finance commitments, fixed loans and revolving credit
 - C1c. Commercial finance commitments, fixed loans and revolving credit by lender
 - C1d. Commercial finance commitments, fixed loans by industry
 - C1e. Commercial finance commitments, revolving credit by industry
 - C2 to C9. Commercial finance commitments, fixed loans and revolving credit by state and territory
 - L1a. Lease finance commitments, summary (original, seasonally adjusted, trend)
 - L1b. Lease finance commitments by purpose
 - L1c. Lease finance commitments by purpose and lender
 - L1d. Lease finance commitments by industry
 - L2 to L9. Lease finance commitments by purpose and state and territory
 - OL1b. Operating lease finance commitments by purpose
 - OL1c. Operating lease finance commitments by lender
 - OL1d. Operating lease finance commitments by industry
 - OL2 to OL9. Operating lease finance commitments by purpose and state and territory
 - P1a. Personal finance commitments, summary (original, seasonally adjusted, trend)
 - P1b. Personal finance commitments, fixed loans and revolving credit
 - P1c. Personal finance commitments, fixed loans and revolving credit by lender
 - P2 to P9. Personal finance commitments, fixed loans and revolving credit by state and territory
 - 13 Lending Finance Seasonal Factors, By Purpose and Lender: Australia, January 1985 to December 2007.

SUMMARY OF FINDINGS

HOUSING FINANCE FOR OWNER OCCUPATION

The total value of owner-occupied housing commitments excluding alterations and additions increased by 1.1% (seasonally adjusted) in December 2006 compared with November 2006. The trend series fell 0.1% in December 2006.

For further information, please refer to Housing Finance, Australia (cat. no. 5609.0).

PERSONAL FINANCE

In seasonally adjusted terms, the value of total personal finance commitments fell by 1.0% in December 2006 compared with November 2006. This increase was due to a fall in revolving credit commitments (down 1.0%) and fixed lending commitments (down 0.9%).

In trend terms, the value of total personal finance commitments fell 0.3% in December 2006. The trend series for revolving credit commitments fell 0.4%, while fixed lending commitments decreased 0.1%.

In original terms, fixed lending commitments decreased by \$411m (down 12.8%) in December 2006 compared with November 2006. Movements in the original series contributing to this decrease were:

- Refinancing, down \$131m (-18.0%),
- Other, down \$73m (-8.4%),
- Used motor vehicles \$70m (-16.5%).

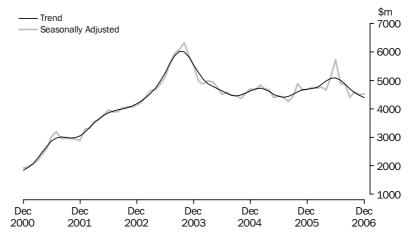
COMMERCIAL FINANCE

The seasonally adjusted series for the value of total commercial finance commitments fell by 3.9% in December 2006. A fall was recorded for revolving credit commitments (down 11.8%), more than offsetting a rise in fixed lending commitments (up 0.5%).

The trend series for commercial finance commitments decreased 0.4% in December 2006. The decrease was due to a fall in both fixed lending commitments (down 0.5%) and revolving credit commitments (down 0.1%).

The value of purchases of dwellings by individuals for rent or resale (seasonally adjusted) rose by 0.5% in December 2006, after a revised decrease of 2.2% in November 2006. The trend series fell 1.7% in December 2006.

PURCHASE OF DWELLINGS BY INDIVIDUALS FOR RENT OR RESALE



LEASE FINANCE

The value of lease finance commitments (seasonally adjusted) increased by 3.9%. The trend series for lease finance commitments rose by 1.9%.



FINANCE COMMITMENTS, Summary

	SECURED HOUS	SING(a)	PERSONA	L(b)		COMMER	CIAL		LEASE
	Construction and purchase of dwellings(c)	Alterations and additions	Fixed loans(c)	Revolving credit(d)	Total	Fixed loans(c)	Revolving credit(d)	Total	Total
Month	\$m	\$m	\$m	\$m	\$m	\$m	\$m	\$m	\$m
			(ORIGINAL					
2005									
December	12 784	437	2 747	3 414	6 161	23 527	13 744	37 271	613
2006									
January	10 236	366	2 488	2 942	5 429	15 488	7 675	23 163	639
February	11 927	432	2 723	3 162	5 884	17 660	10 087	27 747	473
March	14 581	539	3 112	4 237	7 349	24 971	10 869	35 840	605
April	11 803	415	2 359	3 690	6 049	16 231	6 821	23 052	430
May	15 601	548	3 309	4 291	7 601	25 554	8 944	34 497	634
June	14 549	516	3 435	4 313	7 748	27 897	13 774	41 671	750
July	14 088	475	2 885	3 707	6 591	21 385	10 396	31 781	521
August	14 951	501	3 170	3 811	6 981	24 868	10 864	35 732	518
September	13 467	446	2 887	3 588	6 475	20 776	15 821	36 598	497
October	13 925	475	2 980	3 832	6 812	23 649	13 904	37 553	508
November	14 924	499	3 216	3 645	6 861	20 697	13 428	34 125	497
December	13 264	438	2 805	3 384	6 189	23 411	12 103	35 515	583
• • • • • • • • •	• • • • • • • • •	• • • • • • • • •	SEASON	IALLY AD.	JUSTED	• • • • • • • •	• • • • • • •	• • • • • • •	• • • • • • •
2005									
December	12 843	456	2 795	3 446	6 241	20 987	10 846	31 833	558
2006									
January	12 805	455	2 799	3 580	6 379	21 138	10 699	31 837	773
February	13 100	449	2 874	3 678	6 552	21 442	11 565	33 008	559
March	13 197	461	2 785	3 982	6 767	23 561	10 748	34 309	567
April	13 383	470	2 794	3 975	6 770	19 736	7 652	27 388	538
May	13 929	493	3 019	3 899	6 918	22 425	10 037	32 462	599
June	13 988	484	3 158	3 765	6 923	21 896	10 762	32 658	534
July	14 081 13 871	493 492	2 998 3 007	3 618 3 616	6 616 6 622	20 937 23 621	10 616 9 758	31 553 33 379	513 508
August September	13 615	462	2 975	3 608	6 583	21 548	16 287	37 835	504
October	13 793	461	2 963	3 856	6 819	22 710	14 820	37 530	519
November	13 725	463	3 027	3 554	6 581	21 428	11 771	33 199	532
December	13 875	470	2 999	3 517	6 516	21 535	10 384	31 918	552
• • • • • • • • •	• • • • • • • • •	• • • • • • • • •	• • • • • • • •		• • • • • • •	• • • • • • • •	• • • • • • •	• • • • • • •	• • • • • • •
				TREND					
2005 December	10.010	449	0.707	2 420	6.166	04.067	10 516	31 583	561
	12 818	449	2 737	3 430	6 166	21 067	10 516	31 583	201
2006									
January	12 932	452	2 773	3 580	6 353	21 678	10 602	32 279	564
February	13 081	457	2 815	3 736	6 550	21 873	10 465	32 338	567
March	13 287	465	2 864	3 849	6 713	21 804	10 205	32 009	567
April	13 521	474	2 918	3 886	6 804	21 717	9 973	31 690	562
May	13 729	482	2 968	3 857	6 825	21 740	9 886	31 626	552 530
June	13 866	486 486	3 005	3 797	6 803 6 754	21 885	10 023	31 908 32 370	539 536
July August	13 909 13 881	486 481	3 024	3 730	6 754 6 701	22 009	10 361		526 510
0		481	3 022	3 679 3 651	6 701 6 650	22 114	10 735	32 850	519 516
September October	13 828 13 787	474 469	3 008 2 995	3 651 3 632	6 659 6 627	22 155 22 077	10 988 11 099	33 142 33 177	516 519
November	13 787	469 464	2 995 2 987	3 632 3 612	6 600	22 077			519 525
December	13 752	464	2 987	3 597	6 579	21 918	11 123 11 113	33 041 32 925	525
Pereninel	10 102	402	2 303	0 001	0010	21 012	11 110	02 020	555
• • • • • • • • • • • • • • • • • • • •	• • • • • • • • • • • • • • • • • • • •	• • • • • • • • • •	• • • • • • • • •	• • • • • • • •	• • • • • • • •	• • • • • • • • •	• • • • • • • •	• • • • • • • •	• • • • • • • •

⁽a) For owner occupation.

⁽b) Includes unsecured housing finance for owner occupation.

⁽c) Includes refinancing.

⁽d) New and increased credit limits during the month. Includes credit cards.



HOUSING AND PERSONAL FINANCE COMMITMENTS, By Lender: Original

		FINANCE(a)				PERSONAL FINANCE(b)				
	Banks	Permanent building societies	Wholesale lenders n.e.c.	Other lenders	Total	Banks	Credit co- operatives	Finance companies	Other lenders	Total
Month	\$m	\$m	\$m	\$m	\$m	\$m	\$m	\$m	\$m	\$m
• • • • • • • • • •							• • • • • • •		• • • • • • • •	
2005 December	10 239	269	1 660	615	12 784	4 756	273	274	857	6 161
2006										
January	8 212	259	1 252	514	10 236	4 050	234	271	874	5 429
February	9 399	320	1 552	655	11 927	4 702	242	277	664	5 884
March	11 404	409	1 958	809	14 581	6 124	291	283	652	7 349
April	9 341	277	1 520	665	11 803	4 804	240	212	794	6 049
May	12 377	413	2 063	748	15 601	6 216	278	274	832	7 601
June	11 619	344	1 900	686	14 549	6 325	295	281	847	7 748
July	11 285	333	1 777	693	14 088	5 285	279	252	776	6 591
August	11 783	412	1 996	760	14 951	5 708	283	270	720	6 981
September	10 702	345	1 698	723	13 467	5 113	272	256	835	6 475
October	10 974	351	1 882	718	13 925	5 481	274	273	784	6 812
November	11 935	366	1 941	683	14 924	5 374	319	265	903	6 861
December	10 786	276	1 581	620	13 264	4 899	257	239	793	6 189

⁽a) Secured finance for owner occupation. Excludes alterations and additions. (b) Includes unsecured housing finance for owner occupation.



COMMERCIAL AND LEASE FINANCE COMMITMENTS, By Lender: Original

		CIAL FINANCE			LEASE FINANCE					
	Banks	Money market corporations	Finance companies	Other lenders	Total	Banks	General financiers	Finance companies	Other lessors	Total
Month	\$m	\$m	\$m	\$m	\$m	\$m	\$m	\$m	\$m	\$m
	• • • • • •	• • • • • • • • • •	• • • • • • • • • •	• • • • • • • • • •	• • • • • • • • • •	• • • • • • • •	• • • • • • •	• • • • • • •	• • • • • • •	• • • • • • •
2005 December	32 192	713	415	3 952	37 271	224	156	102	131	613
2006										
January	19 409	926	263	2 565	23 163	161	321	74	84	639
February	np	np	432	np	27 747	166	124	81	102	473
March	31 227	np	471	np	35 840	209	172	109	116	605
April	20 329	np	323	np	23 052	135	112	90	92	430
May	np	np	407	np	34 497	205	191	115	123	634
June	np	np	432	np	41 671	316	158	139	137	750
July	27 840	np	347	np	31 781	154	163	86	117	521
August	31 412	np	403	np	35 732	173	132	99	115	518
September	33 291	np	384	np	36 598	174	130	85	108	497
October	34 396	np	380	np	37 553	169	141	87	111	508
November	29 233	np	402	np	34 125	156	134	91	115	497
December	32 335	np	382	np	35 515	244	145	79	115	583

np not available for publication but included in totals where applicable, unless otherwise indicated



PERSONAL FINANCE COMMITMENTS, By Purpose (Fixed Loans): Original

					Unsecured				
	New	Used		Individual	finance				
	motor cars	motor cars	Total	residential	for owner				
	and station	and station	motor	blocks of	occupa-	Debt			
	wagons	wagons	vehicles(a)	land	tion(b)	consolidation	Refinancing	Other(c)	Total
Month	\$m	\$m	\$m	\$m	\$m	\$m	\$m	\$m	\$m
• • • • • • • • • •	• • • • • • • •	• • • • • • • • •	• • • • • • • • •	• • • • • • • •	• • • • • • • •	• • • • • • • • •	• • • • • • • • •	• • • • • • • • •	• • • • • • • • •
2005									
December	291	388	749	366	37	276	594	724	2 747
2006									
January	293	417	777	305	33	268	527	578	2 488
February	288	419	781	363	40	284	592	662	2 723
March	304	456	840	428	46	331	710	757	3 112
April	224	351	635	341	31	253	517	581	2 359
May	312	441	830	444	44	369	808	814	3 309
June	326	431	828	451	39	348	959	810	3 435
July	283	403	751	373	35	315	697	712	2 885
August	311	444	831	411	39	360	781	749	3 170
September	296	411	772	371	41	298	689	715	2 887
October	302	437	809	389	46	316	666	754	2 980
November	319	425	819	383	55	357	728	872	3 216
December	278	355	697	382	38	292	597	799	2 805

⁽a) Includes motorcycles and other motor vehicles.

⁽b) Includes alterations and additions.

⁽c) Includes boats, caravans and trailers, household goods, travel and holidays and other purposes.



PERSONAL FINANCE COMMITMENTS, Revolving Credit Stocks and Flows: Original

	NEW AND INCREASED CREDIT LIMITS		CREDIT	CANCELLATIONS AND REDUCTIONS	CREDIT AT END OF MONTH		
	Secured	Unsecured	Total	Total	Total limits(a)	Credit used	
Month	\$m	\$m	\$m	\$m	\$m	\$m	
• • • • • • • • • •	• • • • • •	• • • • • • • •	• • • • • • • • •	• • • • • • • • • • • • • • • • • • •	• • • • • • • • • • • • •	• • • • • • •	
2005							
December	1 636	1 778	3 414	1 547	213 337	101 759	
2006							
January	1 266	1 676	2 942	1 383	214 911	101 910	
February	1 434	1 727	3 162	1 621	216 464	103 361	
March	1 865	2 372	4 237	2 286	218 444	104 133	
April	1 475	2 215	3 690	1 512	220 664	104 741	
May	2 039	2 253	4 291	2 541	222 485	105 936	
June	2 372	1 941	4 313	1 907	224 951	107 342	
July	1 928	1 778	3 707	2 018	226 595	107 089	
August	1 948	1 863	3 811	1 760	228 703	107 156	
September	1 832	1 756	3 588	1 731	230 564	107 247	
October	1 813	2 018	3 832	1 881	232 517	107 537	
November	1 803	1 842	3 645	1 710	234 509	108 100	
December	1 748	1 635	3 384	1 469	236 429	108 103	

⁽a) This figure sometimes reflects a rebasing of the data by one or more lenders without adjustment to earlier periods' commitments or cancellations.



COMMERCIAL FINANCE COMMITMENTS, By Purpose (Fixed Loans): Original

	Construction finance	Purchase of real property	Wholesale finance	Purchase of plant and equipment	Refinancing	Other	Total	Commitments not drawn at end of month
Month	\$m	\$m	\$m	\$m	\$m	\$m	\$m	\$m
	• • • • • • • • •	• • • • • • • •	• • • • • • •	• • • • • • • • •	• • • • • • • •	• • • • • • • • •	• • • • • • •	• • • • • • • • •
2005 December	2 647	6 632	685	1 866	2 025	9 672	23 527	37 989
2006								
January	883	5 351	837	1 346	2 479	4 592	15 488	38 210
February	1 438	5 515	690	2 223	859	6 935	17 660	38 732
March	1 508	7 238	832	1 537	1 500	12 355	24 971	43 668
April	903	5 511	579	1 469	1 127	6 641	16 231	43 593
May	1 689	8 037	856	1 892	1 564	11 516	25 554	46 147
June	1 728	9 527	778	2 058	4 424	9 382	27 897	42 853
July	1 141	6 641	758	1 660	2 181	9 004	21 385	42 060
August	1 758	7 219	901	1 815	1 670	11 505	24 868	48 103
September	2 697	6 448	np	1 605	1 808	np	20 776	39 685
October	1 515	6 618	797	1 407	2 887	10 425	23 649	40 252
November	1 868	7 717	1 057	1 366	1 572	7 117	20 697	40 131
December	2 124	6 894	579	1 383	2 932	9 499	23 411	42 868

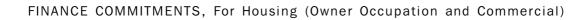
not available for publication but included in totals where applicable, unless otherwise indicated



LEASE AND COMMERCIAL FINANCE COMMITMENTS, Stocks and Flows: Original

	LEASE FINANC	E	COMMERCIA			
	Total commitments	Commitments not drawn at end of month	New and increased credit limits	Cancellations and reductions	Total credit limits at end of month(a)	Credit used at end of month
Month	\$m	\$m	\$m	\$m	\$m	\$m
• • • • • • • • • •	• • • • • • • • •			• • • • • • • • •	• • • • • • • • • • • •	• • • • • • • • •
2005						
December	613	608	13 744	6 882	281 053	145 295
2006						
January	639	643	7 675	6 860	281 778	147 265
February	473	653	10 087	5 572	286 256	153 350
March	605	674	10 869	6 548	290 693	155 060
April	430	673	6 821	5 473	291 895	158 185
May	634	692	8 944	7 266	293 521	159 789
June	750	505	13 774	9 030	298 243	160 957
July	521	499	10 396	9 187	299 203	161 455
August	518	516	10 864	7 150	302 868	165 000
September	497	511	15 821	7 966	310 808	166 968
October	508	513	13 904	8 864	315 772	168 569
November	497	530	13 428	8 388	320 778	170 394
December	583	531	12 103	7 194	325 687	171 632

⁽a) This figure sometimes reflects a rebasing of the data by one or more lenders without adjustment to earlier periods' commitments or cancellations.





	OWNER OCCU	JPATION (SE	CURED FINAN	CE)	OWNER OCCUPATION (UNSECURED FINANCE)	COMMERCIAL	FINANCE(a)		ALL HOUSING FINANCE
	Construction of dwellings	Purchase of new dwellings	Purchase of established dwellings	Alterations and additions	<i>Total</i> (b)	Construction of dwellings for rent or resale	Purchase of dwellings by individuals for rent or resale	Purchase of dwellings by others for rent or resale	Total
Month	\$m	\$m	\$m	\$m	\$m	\$m	\$m	\$m	\$m
• • • • • • • • •	• • • • • • • • •	• • • • • • •	• • • • • • • •	• • • • • • • •		• • • • • • • • • • •	• • • • • • • • •	• • • • • • • • • •	• • • • • • • • •
					ORIGINAL				
2005 December	954	671	11 159	437	37	808	4 670	457	19 193
2006									
January	800	494	8 943	366	33	366	3 711	356	15 067
February	913	639	10 375	432	40	611	4 188	390	17 588
March	1 081	775	12 725	539	46	898	5 249	459	21 772
April	855	651	10 297	415	31	469	4 228	429	17 375
May	1 161	860	13 580	548	44	503	5 855	518	23 068
June	1 157	767	12 624	516	39	498	6 273	612	22 487
July	1 142	726	12 220	475	35	643	4 825	439	20 505
August	1 256	748	12 947	501	39	500	5 189	454	21 634
September	1 060	645	11 762	446	41	580	4 405	598	19 537
October	1 090	661	12 174	475	46	371	4 450	409	19 675
November	1 123	720	13 082	499	55	396	4 883	613	21 371
December	983	644	11 637	438	38	792	4 370	651	19 552
• • • • • • • • •	• • • • • • • • •	• • • • • • •	• • • • • • • •	0546	CONALLY ADJUCTE		• • • • • • • • •	• • • • • • • • • •	• • • • • • • • •
				SEAS	SONALLY ADJUSTE	D			
2005									
December	983	632	11 228	456	36	634	4 687	412	19 067
2006									
January	1 040	626	11 139	455	39	570	4 756	443	19 068
February	1 036	679	11 385	449	41	657	4 727	479	19 452
March	1 027	696	11 475	461	39	818	4 771	476	19 763
April	970	722	11 691	470	36	514	4 668	501	19 571
May	1 023	755	12 152	493	40	501	5 141	483	20 588
June	1 089	745	12 154	484	39	431	5 722	480	21 144
July	1 066	721	12 294	493	39	582	4 887	435	20 516
August	1 096	715	12 060	492	38	496	4 851	453	20 202
September	1 067	670	11 878	462	43	552	4 416	631	19 719
October	1 078	681	12 035	461	48	392	4 603	420	19 719
November	1 075	674	11 976	463	48	467	4 503	541	19 747
December	1 072	639	12 164	470	38	632	4 526	573	20 114
• • • • • • • • •	• • • • • • • • •	• • • • • • •	• • • • • • • •	• • • • • • • •	TDEND	• • • • • • • • • • • •	• • • • • • • • •	• • • • • • • • • •	• • • • • • • • •
					TREND				
2005									
December	990	635	11 193	449	37	616	4 697	415	19 032
2006									
January	999	652	11 281	452	38	639	4 714	435	19 211
February	1 004	674	11 403	457	39	641	4 760	459	19 436
March	1 008	699	11 579	465	39	623	4 856	474	19 743
April May	1 015	721	11 785	474	39	592	4 980	481	20 087
May	1 026	734 736	11 970	482 486	38	556 521	5 076 5 001	482 470	20 363
June	1 041	736	12 090	486 486	39	521 407	5 091 5 016	479 481	20 482
July	1 057	726 710	12 126	486 481	40	497 490	5 016	481	20 428 20 254
August September	1 070 1 077	710 692	12 101 12 059	481 474	41 43	490 496	4 872 4 710	489 502	20 254 20 053
September October	1077	692 676	12 039	474 469	43 44	496 502	4 710	502 518	20 053 19 894
November	1079	662	12 032	469 464	44	502 512	4 474	533	19 894 19 787
December	1078	652	12 019	462	45	526	4 474	533 547	19 728
								• • • • • • • • •	

⁽a) Excludes revolving credit.

⁽b) Includes alterations and additions.



FINANCE COMMITMENTS, For Motor Vehicles: Original

	PERSONAL FINA	ANCE(a)				COMMERCIAL FINANCE(a)	LEASE FINANCE	ALL VEHICLE FINANCE
	New motor cars and	Used motor cars and		Other motor				
	station wagons	station wagons	Motorcycles	vehicles	Total	Total	Total	Total
Month	\$m	\$m	\$m	\$m	\$m	\$m	\$m	\$m
• • • • • • • • • •	• • • • • • • • • •	• • • • • • • • • •		• • • • • • • • •	• • • • • • • • • •	• • • • • • • • • • • • • • • •	• • • • • • • • • • •	• • • • • • • • • • •
2005								
December	291	388	37	34	749	655	286	1 690
2006								
January	293	417	34	34	777	506	202	1 486
February	288	419	37	37	781	623	221	1 625
March	304	456	41	39	840	754	277	1 872
April	224	351	30	30	635	525	217	1 377
May	312	441	38	40	830	707	287	1 824
June	326	431	35	36	828	765	305	1 897
July	283	403	19	46	751	622	252	1 626
August	311	444	24	51	831	658	251	1 740
September	296	411	22	44	772	613	248	1 634
October	302	437	23	47	809	651	249	1 709
November	319	425	23	52	819	676	244	1 739
December	278	355	21	44	697	636	263	1 596

⁽a) Excludes revolving credit.

LEASE FINANCE COMMITMENTS, For Motor Vehicles: Original

	MOTOR				HEAVY		OTHER MOTOR	
	AND STATION WAGONS		LIGHT TRUCKS		TRUCKS		VEHICLES	ALL VEHICLES
	New	Used	New	Used	New	Used	Total	Total
Month	\$m	\$m	\$m	\$m	\$m	\$m	\$m	\$m
• • • • • • • • • •	• • • • •	• • • • • •	• • • • • • •	• • • • •	• • • • • • •	• • • • •	• • • • • • • • • • •	• • • • • • • • • • • • • • • • • • • •
2005								
December	197	42	14	11	11	6	5	286
2006								
January	135	33	8	6	11	4	5	202
February	139	38	13	7	11	4	9	221
March	185	45	14	8	15	4	7	277
April	137	38	11	3	21	2	5	217
May	176	55	17	5	24	4	6	287
June	189	52	19	7	22	8	8	305
July	165	47	15	5	12	2	6	252
August	164	46	16	5	9	3	7	251
September	168	43	14	4	11	3	6	248
October	157	42	18	11	11	4	6	249
November	162	42	10	9	14	2	6	244
December	193	38	11	4	10	2	4	263

COMMERCIAL AND LEASE FINANCE COMMITMENTS, For Plant and Equipment: Original

	COMMERCIAL	FINANCE(a)		LEASE FINANCE	ALL PLANT AND EQUIPMENT FINANCE			
	Transport equipment(b)	Other plant and equipment	Total	Total	Total			
Month	\$m	\$m	\$m	\$m	\$m			
•••••••••••••••								
2005								
December	253	959	1 211	327	1 538			
2006								
January	152	688	840	437	1 277			
February	72	1 528	1 600	252	1 852			
March	161	622	783	328	1 110			
April	94	850	944	213	1 157			
May	87	1 098	1 185	346	1 531			
June	99	1 194	1 293	446	1 739			
July	66	972	1 038	268	1 306			
August	86	1 071	1 157	267	1 424			
September	87	905	992	249	1 240			
October	77	679	756	259	1 015			
November	108	582	690	253	943			
December	99	649	748	321	1 068			

⁽a) Excludes revolving credit.

⁽b) Excludes motor vehicles (see tables 9 and 10).



LEASE FINANCE COMMITMENTS, For Plant and Equipment: Original

	Transport equipment(a)	Construction and earthmoving equipment	Agricultural machinery and equipment	Manu- facturing equipment	Electronic data processing equipment	Office machines	Shop and office furniture, fittings and equipment	Other goods	Total
Month	\$m	\$m	\$m	\$m	\$m	\$m	\$m	\$m	\$m
• • • • • • • • • • •	• • • • • • • • • •	• • • • • • • •	• • • • • • • • •	• • • • • • • •	• • • • • • • •	• • • • • • • •	• • • • • • • • •	• • • • • • • • •	• • • • • • •
2005									
December	11	50	14	21	71	76	27	57	327
2006									
January	19	33	10	20	249	51	16	38	437
February	17	38	14	12	63	46	21	41	252
March	10	68	13	17	85	60	23	53	328
April	12	24	10	10	55	46	12	43	213
May	22	38	22	62	80	54	18	51	346
June	23	44	26	17	102	120	34	80	446
July	11	28	7	14	91	58	14	44	268
August	10	32	14	10	71	55	22	51	267
September	6	28	8	10	73	56	15	52	249
October	12	19	12	12	84	56	18	47	259
November	9	32	10	15	59	62	16	48	253
December	10	44	10	18	84	51	28	76	321

⁽a) Excludes motor vehicles (see tables 9 and 10).

EXPLANATORY NOTES

INTRODUCTION

- **1** This publication presents statistics of finance commitments made by significant lenders for the purposes of secured housing finance for owner occupation, other personal finance, commercial finance and lease finance.
- **2** Secured housing finance for owner occupation is secured finance to individuals for the purchase or construction of dwellings for owner occupation, and for alterations and additions to existing owner occupied dwellings. Refinancing involving a change of lender is also included, while refinancing with the same lender is excluded from all estimates.
- **3** *Personal finance*, other than secured housing finance for owner occupation, is finance provided to individuals for their personal, non-business, use. Both fixed loans and revolving credit finance are included.
- **4** *Commercial finance* is finance provided to individuals and corporations for business or investment purposes, including for the construction or purchase of dwellings for rental or resale. Fixed loans, revolving credit and commercial hire purchase are included.
- **5** *Lease finance* includes finance and leverage leases. Operating lease finance statistics are provided as spreadsheets on Details tab of this issue.
- **6** Finance commitments made by the following types of lenders are included:
 - Banks
 - Permanent building societies
 - Credit unions/cooperative credit societies
 - Life or general insurance companies
 - General government enterprises
 - Superannuation funds
 - Securitisers of mortgage assets (wholesale lenders) which provide funds to borrowers through a retail intermediary (e.g. mortgage originators)
- Other Registered Financial Corporations. (RFCs).
- 7 The statistics cover all bank commitments, and all commitments for secured housing finance for owner occupation made by permanent building societies. Of the remaining commitments, the largest lenders for each of secured housing finance for owner occupation, other personal finance, commercial finance and lease finance are covered, so that when calculated separately for each of the four broad categories of purpose finance, at least 95% of Australia-wide finance commitments and at least 90% of each state's finance commitments are covered. While many lenders other than banks are not covered, at least 70% coverage is maintained for all published lender types (including the Other Lenders series and Other Lessors series).
- **8** An annual collection is conducted to maintain and update the survey coverage. New lenders are included as their lending for any of the four categories of finance becomes sufficiently large.
- **9** From June 2001, the statistics for:
 - secured housing finance for owner occupation cover all commitments by banks and permanent building societies, and commitments by all other lenders which provided more than \$50m for housing finance in 2000
 - personal finance cover all commitments by banks, and commitments by all other lenders which provided more than \$96m for personal finance in 2000.
- **10** From June 2002, the statistics for:
 - commercial finance cover all commitments by banks, and commitments by all other lenders which provided more than \$484m for commercial finance in 2001
 - lease finance cover all commitments by banks, and commitments by all other lenders which provided funds of more than \$31m for lease finance in 2001.

SCOPE

COVERAGE

COVERAGE continued

SOURCES

- **11** Additional smaller lenders are also covered where it is necessary to maintain collection coverage (as specified in paragraph 7).
- **12** For banks, credit cooperatives, building societies and RFCs, the statistics in this publication are currently derived from returns submitted to the Australian Prudential Regulation Authority (APRA). The Financial Sector (Collection of Data) Act 2001 facilitates the collection of statistical data from the financial sector, with APRA established as the central point for collection of both prudential and statistical data. In October 2001, APRA implemented new reporting forms for building societies and credit cooperatives. New reporting forms were implemented for banks in March 2002, and for RFCs in March 2003. APRA commenced collecting loan commitments data from banks, credit cooperatives, building societies in July 2002 and from RFCs in March 2003.
- **13** Secured housing finance commitments for owner-occupied housing from banks, building societies and credit cooperatives are derived from form ARF 392.0 Housing Finance collected by APRA. Personal finance commitments from these lenders are sourced from the ARF 394.0 Personal Finance. Commercial finance commitments from these lenders are sourced from the ARF 391.0 Commercial Finance and from the ARF 394.0 Personal Finance for fixed loans for personal investment purposes. Lease finance commitments are sourced from the ARF 393.0 Lease Finance.
- **14** Finance commitments for RFCs are collected on the RRF 391.0 Commercial Finance (commercial finance commitments), RRF 392.0 Housing Finance (secured housing finance commitments for owner-occupied housing), RRF 393.0 Lease Finance (lease finance commitments) and RRF 394.0 Personal Finance (personal finance commitments and commercial finance commitments).
- **15** Electronic versions of the forms and instructions for ADIs are available on the APRA web site at
- http://www.apra.gov.au/Statistics/Revised-Authorised-Deposit-taking-Institution-ADI-re porting-requirements.cfm>. For RFCs, these are available at: http://www.apra.gov.au/rfc/.
- **16** All other institutions, including securitisation vehicles, are collected directly by the ABS.
- **17** Revisions to previously published statistics are included in the publication as they occur.
- **18** Changes in the classification of lenders (e.g. the conversion of a permanent building society to a bank) are reflected in the Lender series from the month of the change. Data for earlier periods for such lenders are not reclassified. Details of the establishment of new banks are published in the Reserve Bank of Australia's monthly *Bulletin* in the section on Technical Notes to Tables.
- **19** Seasonal adjustment is a means of removing the estimated effects of normal seasonal variation and 'trading day effects'. A 'trading day effect' reflects the varying amounts of activity on different days of the week and the different number of days of the week in any month (i.e. the number of Sundays, Mondays, etc.). This effect may be partly caused by the reporting practices of the lenders. Adjustment is also made for Easter which may affect the March and April estimates differently. Trading day effects are removed from the original estimates prior to the seasonal adjustment process. Seasonal adjustment does not remove the effect of irregular or non-seasonal influences (e.g. a change in interest rates) from the seasonally adjusted series.

REVISIONS

SEASONAL ADJUSTMENT

EXPLANATORY NOTES continued

SEASONAL ADJUSTMENT continued

20 The lending finance series uses a concurrent seasonal adjustment methodology to derive the seasonal adjustment factors. This means that original estimates available at the current reference month are used to estimate seasonal factors for the current and previous months. As a result of this methodology, the seasonally adjusted and trend estimates for earlier periods can be revised each month. However, in most instances, the only noticeable revisions will be to the previous month and the same month a year ago.

TREND ESTIMATES

- **21** Smoothing seasonally adjusted series reduces the impact of the irregular component of the seasonally adjusted series and creates trend estimates. These trend estimates are derived by applying a 13 term Henderson-weighted moving average to all but the last six months of the respective seasonally adjusted series. Trend series are created for the last six months by applying surrogates of the Henderson moving average to the seasonally adjusted series. For further information, refer to *Information Paper: A Guide to Interpreting Time Series—Monitoring Trends: An Overview* (cat. no. 1349.0) or contact the Assistant Director, Time Series Analysis on Canberra (02) 6252 6345 or by email at <timeseries@abs.gov.au>.
- **22** While the smoothing technique described in paragraph 21 enables trend estimates to be produced for the latest few months, it does result in revisions to the trend estimates as new data become available. Generally, revisions become smaller over time and, after three months, usually have a negligible impact on the series. Changes in the original data and re-estimation of seasonal factors may also lead to revisions to the trend.

EFFECTS OF ROUNDING

23 Where figures have been rounded, discrepancies may occur between sums of the component items and totals. Percentage changes in this publication have been derived from rounded data, and therefore may be slightly different from percentage changes and averages calculated from unrounded data available in time series spreadsheets.

ABS DATA AVAILABLE ON REQUEST

24 Estimates for months prior to those shown in this publication and more detailed series are available in spreadsheet format from the Australian Bureau of Statistics (ABS) web site. For more information, contact the ABS National Information and Referral Service on 1300 135 070.

RELATED PUBLICATIONS

- **25** Users may also wish to refer to the following ABS releases:
 - Housing Finance, Australia (cat. no. 5609.0)
 - Assets and Liabilities of Australian Securitisers (cat. no. 5232.0.0.55.001)
 - Building Approvals, Australia (cat. no. 8731.0)
 - Dwelling Unit Commencements, Australia, Preliminary (cat. no. 8750.0) issued monthly
 - Private New Capital Expenditure and Expected Expenditure, Australia (cat. no. 5625.0)
 - Sales of New Motor Vehicles, Australia Electronic Publication (cat. no. 9314.0).
- **26** In addition, the Reserve Bank of Australia (RBA) produces the monthly *Reserve Bank of Australia Bulletin*, the tables of which are available on the RBA web site http://www.rba.gov.au. The Australian Prudential Regulation Authority (APRA) also publishes a range of finance statistics on its web site http://www.apra.gov.au.
- **27** Current publications produced by the ABS are listed in the *Catalogue of Publications and Products* (cat. no. 1101.0). The *Catalogue* is available from any ABS office or the ABS web site http://www.abs.gov.au. The ABS also issues a daily Release Advice on the web site which details products to be released in the week ahead.

GLOSSARY

Agricultural machinery and

equipment

Includes tractors, tillage implements, seeding, planting and fertilising equipment, agricultural mowers, harvesters, etc.

Alterations and additions

Comprises all structural and non-structural changes which are integral to the functional and structural design of a dwelling. Examples are garages, carports, pergolas, reroofing, recladding, etc. Alterations and additions do not include swimming pools, ongoing repairs, or maintenance and home improvements which do not involve building work.

Commitment

Is a firm offer of finance. It either has been, or is normally expected to be, accepted. Commitments accepted and cancelled in the same month are included. Commitments to non-residents are excluded.

Construction and earth moving equipment

Includes concrete mixers and pumpers, dozers, graders, mobile cranes, crawler tractors, dumpers, road rollers, earth packers, scarifiers, rippers, etc.

Construction of dwellings

Comprises commitments made to individuals to finance, by way of progress payments, the construction of owner occupied dwellings.

Debt consolidation

For personal finance, comprises commitments whose principle purpose is to consolidate and pay out amounts owing by the borrower to third parties.

Dwelling

Is a single self-contained place of residence such as a detached or semidetached house, a terrace house, a flat, home unit, town house, etc. which includes bathing and cooking facilities.

Electronic data processing

equipment

Includes computers, computer peripherals, data entry devices, word processing machines, etc.

Established dwelling

Is a dwelling that has been completed for 12 months or more prior to the lodgement of a loan application, or has been previously occupied.

Finance lease

Refers to the leasing or hiring of tangible assets under an agreement, other than a hire purchase agreement, which substantially transfers from the lessor to the lessee all the risks and benefits incident to ownership of the asset without transferring the legal ownership.

Fixed loans

Generally involve:

- a commitment for a fixed amount for a fixed period for a specific purpose
- a schedule of repayments over a fixed period
- repayments which reduce the liability of the borrower but do not act to make further finance available.

Heavy trucks

Comprises all vehicles with a gross combination mass rating in excess of 3.5 tonnes, including prime movers registered without trailers.

Light trucks

Comprises vehicles constructed primarily for the carriage of goods which do not exceed 3.5 tonnes gross vehicle mass such as utilities, panel vans, trucks, cab-chassis, forward control vans and four-wheel drives used to carry goods.

Manufacturing equipment

Includes all plant and equipment used in the manufacture of goods except motor vehicles such as forklifts, work trucks and tractors.

Motor cars and station wagons

Includes cars, station wagons, four-wheel drive and forward control passenger vehicles with up to nine seats (including the driver).

Motorcycles

Includes two and three wheeled motorcycles and mopeds, scooters and motorcycles with side cars.

New dwelling

Is a dwelling that has been completed within 12 months of the lodgement of a loan application, and the borrower will be the first occupant.

Office machines

Includes telephone systems (including PABX equipment), facsimile machines, cash registers, photocopiers, etc.

GLOSSARY continued

Purpose

Of the loan is that specified by the borrower. Where possible multiple purpose loans are split and each component is reported in the appropriate purpose category. Otherwise the whole loan is classified to the major purpose.

Refinancing

For personal and commercial finance, represents a commitment to refinance an existing loan. For secured housing finance, only those loans where the refinancing lender is not the original lender and the security is unchanged are included. The refinancing of a loan to fund a change of residence is treated as a new lending commitment.

Revolving credit

Generally has the following characteristics:

- a commitment for a credit or borrowing limit is given for a specific period after which the commitment is reviewed
- the extent of the borrowing used at any time during the period may be for any amount up to the authorised limit
- repayments (other than of charges and interest) made during the period reduce the extent of the borrowing used and thereby increase the amount of unused credit available up to the authorised limit. Examples include credit cards, lines of credit and approved overdrafts.

Secured credit limits

Includes overdrafts, lines of credit, credit cards, etc. backed by a mortgage or other assets owned by the borrower.

Secured housing finance

Comprises all secured commitments to individuals for the construction or purchase of dwellings for owner occupation, regardless of type of security. Commitments for housing that will be occupied by persons other than the owner(s) are excluded.

Total credit limits at end of month

Comprises total approved credit limits available at the end of the reference month. In principle, this can be derived by adding new and increased lending commitments during the month less cancellations and reductions of credit limits during the month to the balance of credit limits at the end of the previous month. In practice, however, revisions and other adjustments (such as the transfer of an existing fixed credit facility) will mean that such a derivation is inexact.

Wholesale finance

Comprises finance for the purchase of goods by retailers and wholesalers.

FOR MORE INFORMATION . .

INTERNET www.abs.gov.au the ABS web site is the best place for

data from our publications and information about the ABS.

LIBRARY A range of ABS publications are available from public and

tertiary libraries Australia wide. Contact your nearest library to determine whether it has the ABS statistics you require, or visit our web site for a list of libraries.

INFORMATION AND REFERRAL SERVICE

Our consultants can help you access the full range of information published by the ABS that is available free of charge from our web site, or purchase a hard copy publication. Information tailored to your needs can also be requested as a 'user pays' service. Specialists are on hand to help you with analytical or methodological advice.

PHONE 1300 135 070

EMAIL client.services@abs.gov.au

FAX 1300 135 211

POST Client Services, ABS, GPO Box 796, Sydney NSW 2001

FREE ACCESS TO STATISTICS

All statistics on the ABS web site can be downloaded free of charge.

WEB ADDRESS www.abs.gov.au

2567100012060

ISSN 1327 4376

RRP \$24.00